

https://asurequality.sabacloud.com/Saba/Web_spf/A501PRD0069/common/leclassview/dowbt-AVOA2022

This guide will step you through how to complete the Certification of Cats & Dogs for Export to Australia Veterinarian Online Assessment

- Click the link to begin the online assessment.
 Alternatively you may have received a link via email. You will be directed to a Sign In page.
- 2. Username Vet Council Registration Number
- **3.** Password if this is your first time use Welcome@1
- 4. Click Sign In

5. Click ACCEPT the Terms & Conditions

If your organisation is not listed in the dropdown please select "00-Organisation Not listed - 00"

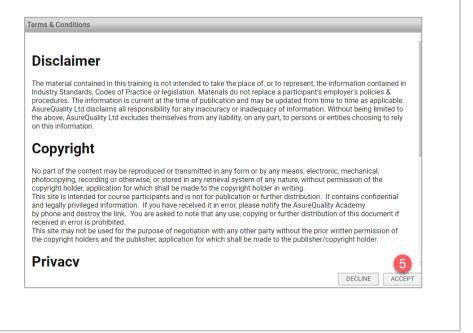
USERNAME 2

PASSWORD 3

Forgot password?

SIGN IN

SIGN UP

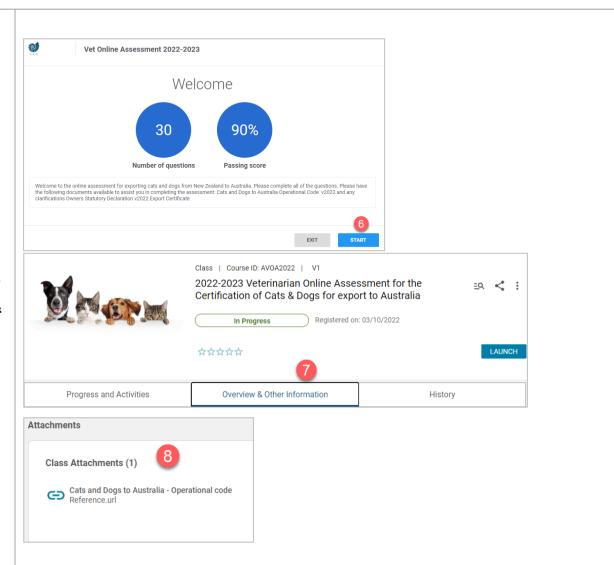




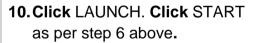
- **6.** The online assessment will start
- NB: Make sure you have the required documents before starting the assessment

7. You can access the Cats and Dogs to Australia Operational Code v2022, by clicking EXIT and then **click** on Overview & Other Information.

- **8.** Scroll down to Attachments and **Click** the link
- 9. When you are ready to start the assessment, click Progress and Activities

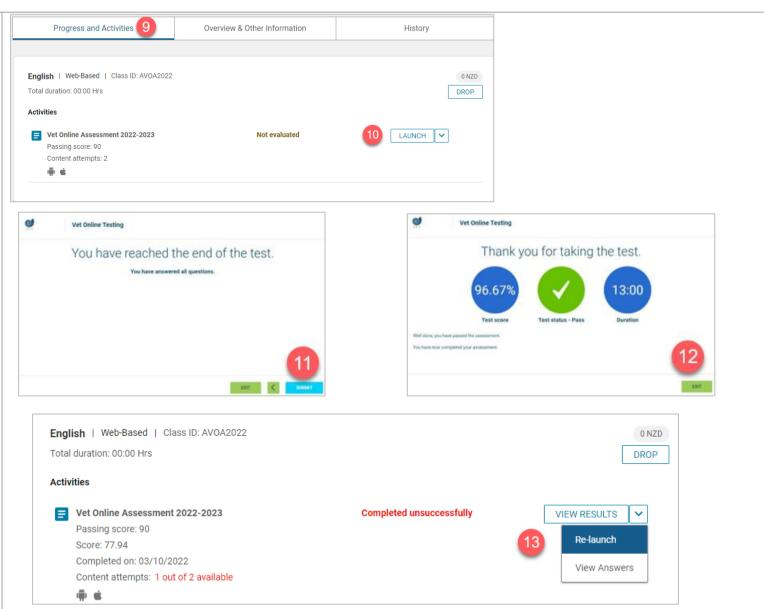






- **11.**Click **SUBMIT** when you are finished
- 12. Click EXIT.

13. If you are unsuccessful in your first attempt, you can Re-Launch the online assessment. If you are unsuccessful a second time, you will need to contact exports@asurequality.com to be registered again.





i If you wish to print a certificate
you can do this from the same
screen as step 13 or go to your
complete learning from your
plan.